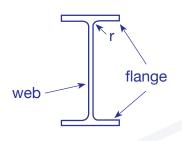
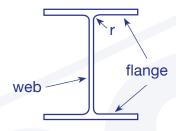


BEAM TYPES

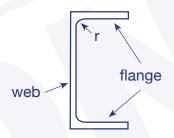
Structural Steel



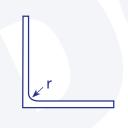
UNIVERSAL BEAM (UB)



UNIVERSAL COLUMN (UC)



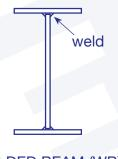
PARALLEL FLANGED CHANNEL (PFC)



EQUAL ANGLE (EA)



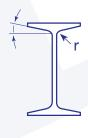
UNEQUAL ANGLE (UA)



WELDED BEAM (WB)
(FROM PLATE)



WELDED COLUMN (WC)
(FROM PLATE)



TAPER FLANGE BEAM (RSJ)



PLATE

r = fillet radius from manufacturing process

Sydney Metro

Blacktown 15 Garling Road Kings Park
Brookvale 10/9-13 Winbourne Road Brookvale
Revesby 122 Milperra Road Revesby

Rural

Bathurst Orange 51 Sydney Road Raglan 23 Leewood Drive Orange edconsteel.com.au